

22-23 Climate Survey for Campus-based Staff

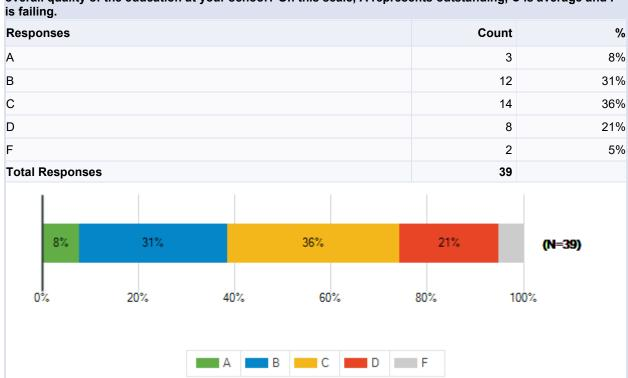
Survey Results

George Junior High

Lamar Consolidated ISD February 1 - 22, 2023



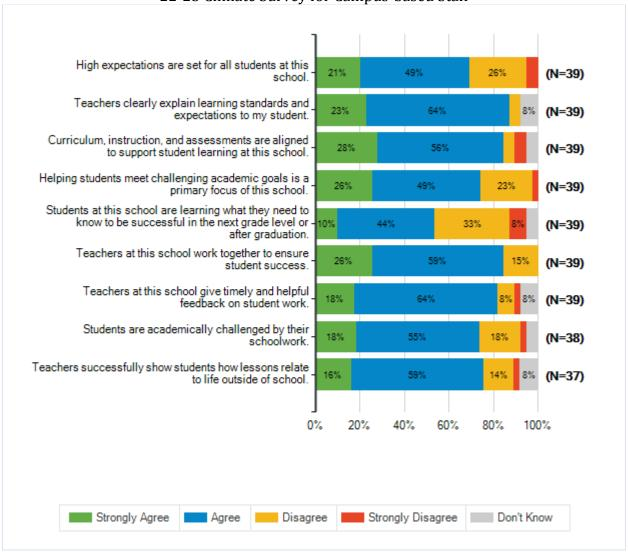
Students receive grades of A, B, C, D or F to report the quality of their work. What grade would you give the overall quality of the education at your school? On this scale, A represents outstanding, C is average and F is failing.



How strongly do you agree or disagree with each of the following statements?

Below are statements about the quality of education your students receive at this school. As you respond, please think about your experiences this school year.

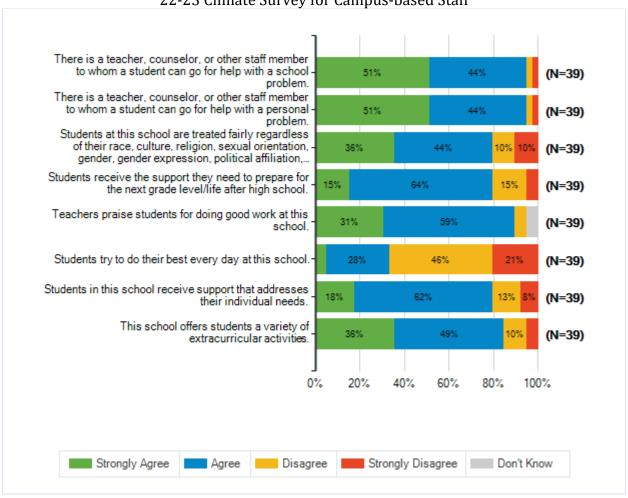
		Strongly Agree	Agree	Disagree	Strongly Disagree	Don't Know	Total Responses
	High expectations are set for	8	19	10	2	0	
(a)	High expectations are set for all students at this school.	21%	49%	26%	5%	0%	39
	Teachers clearly explain	9	25	2	0	3	
(b)	learning standards and expectations to my student.	23%	64%	5%	0%	8%	39
	Curriculum, instruction, and assessments are aligned to	11	22	2	2	2	
(c)	support student learning at this school.	28%	56%	5%	5%	5%	39
	Helping students meet	10	19	9	1	0	
(d)	challenging academic goals is a primary focus of this school.	26%	49%	23%	3%	0%	39
	Students at this school are learning what they need to	4	17	13	3	2	
(e)	know to be successful in the next grade level or after graduation.	10%	44%	33%	8%	5%	39
	Teachers at this school work	10	23	6	0	0	
(f)	together to ensure student success.	26%	59%	15%	0%	0%	39
	Teachers at this school give	7	25	3	1	3	
(g)	timely and helpful feedback on student work.	18%	64%	8%	3%	8%	39
	Students are academically	7	21	7	1	2	
(h)	challenged by their schoolwork.	18%	55%	18%	3%	5%	38
	Teachers successfully show	6	22	5	1	3	
(i)	students how lessons relate to life outside of school.	16%	59%	14%	3%	8%	37



How strongly do you agree or disagree with each of the following statements?

Below are statements about the support students receive at school. As you respond, please think about your experiences this school year.

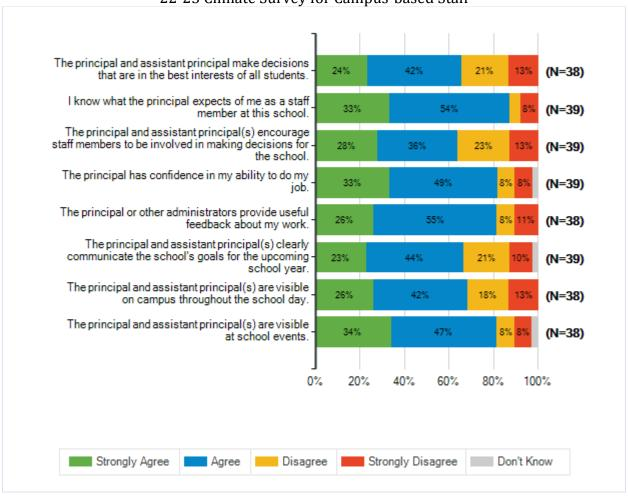
you	ır experiences this school ye	ar.					
		Strongly Agree	Agree	Disagree	Strongly Disagree	Don't Know	Total Responses
	There is a teacher, counselor, or other staff member to	20	17	1	1	0	
(a)	whom a student can go for help with a school problem.	51%	44%	3%	3%	0%	39
	There is a teacher, counselor, or other staff member to	20	17	1	1	0	
(b)	whom a student can go for help with a personal problem.	51%	44%	3%	3%	0%	39
	Students at this school are treated fairly regardless of their race, culture, religion,	14	17	4	4	0	
(c)	sexual orientation, gender, gender expression, political affiliation, physical appearance or ability.	36%	44%	10%	10%	0%	39
	Students receive the support they need to prepare for the next grade level/life after high school.	6	25	6	2	0	
(d)		15%	64%	15%	5%	0%	39
	Teachers praise students for	12	23	2	0	2	
(e)	doing good work at this school.	31%	59%	5%	0%	5%	39
	Students trute de their heet	2	11	18	8	0	
(f)	Students try to do their best every day at this school.	5%	28%	46%	21%	0%	39
	Students in this school	7	24	5	3	0	
(g)	receive support that addresses their individual needs.	18%	62%	13%	8%	0%	39
	This school offers students a	14	19	4	2	0	
(h)	variety of extracurricular activities.	36%	49%	10%	5%	0%	39

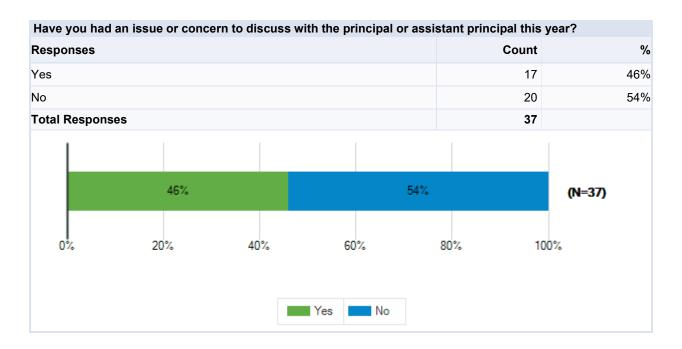


How strongly do you agree or disagree with each of the following statements?

Below are statements related to your school's leadership. As you respond, please think about your experiences this school year.

exp	periences this school year.						
		Strongly Agree	Agree	Disagree	Strongly Disagree	Don't Know	Total Responses
	The principal and assistant principal make decisions that	9	16	8	5	0	
(a)	are in the best interests of all students.	24%	42%	21%	13%	0%	38
	I know what the principal	13	21	2	3	0	
(b)	expects of me as a staff member at this school.	33%	54%	5%	8%	0%	39
	The principal and assistant principal(s) encourage staff members to be involved in making decisions for the school.	11	14	9	5	0	
(c)		28%	36%	23%	13%	0%	39
	The principal has confidence	13	19	3	3	1	
(d)	in my ability to do my job.	33%	49%	8%	8%	3%	39
	The principal or other administrators provide useful feedback about my work.	10	21	3	4	0	
(e)		26%	55%	8%	11%	0%	38
	The principal and assistant principal(s) clearly	9	17	8	4	1	
(f)	communicate the school's goals for the upcoming school year.	23%	44%	21%	10%	3%	39
	The principal and assistant	10	16	7	5	0	
(g)	principal(s) are visible on campus throughout the school day.	26%	42%	18%	13%	0%	38
	The principal and assistant	13	18	3	3	1	
(h)	principal(s) are visible at school events.	34%	47%	8%	8%	3%	38

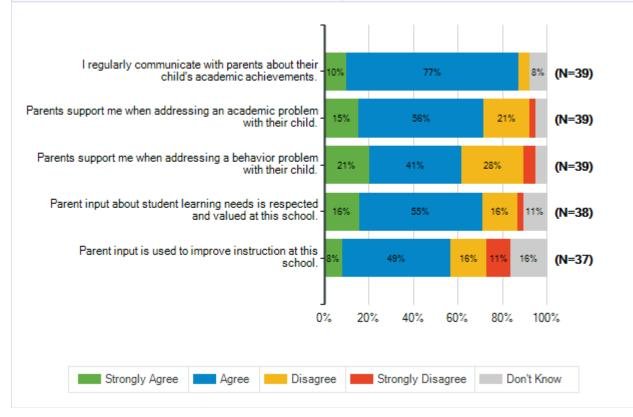




		Strongly Agree	Agree	Disagree	Strongly Disagree	Don't Know	Total Responses
	be or she was available to	4	11	1	0	0	
a)	he or she was available to talk to you.	25%	69%	6%	0%	0%	16
	he or she was courteous	4	10	2	0	0	
o)	and listened to your concerns.	25%	63%	13%	0%	0%	1 6
	he or she responded to	4	10	2	0	0	
3)	your concerns in a professional manner.	25%	63%	13%	0%	0%	1 6
	he or she resolved your	4	6	4	2	0	
(t	concerns.	25%	38%	25%	13%	0%	16
	he or she was court	teous and list	ened to your concerns.	25%	63%	13%	(N=16)
	he or she respon	ded to your co professio	oncerns in a onal manner.	25%	63%	13%	(N=16)
	he or sh	e resolved yo	ur concerns	25%	38%	25% 13%	(N=16)
			0%	s 20% 4	40% 60%	80% 1009	%

How strongly do you agree or disagree with each of the following statements? Below are statements related to family engagement. As you respond, please think about your experiences this school year.

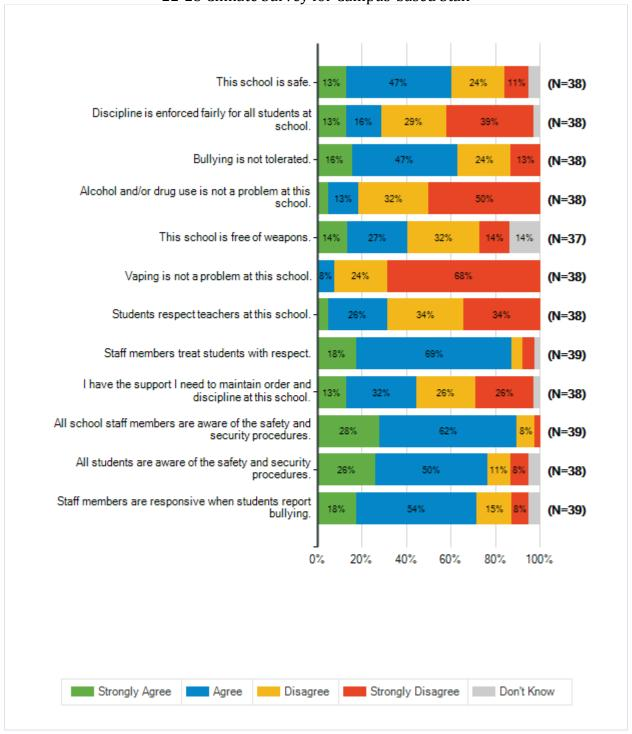
		Strongly Agree	Agree	Disagree	Strongly Disagree	Don't Know	Total Responses
	I regularly communicate with	4	30	2	0	3	
(a)	parents about their child's academic achievements.	10%	77%	5%	0%	8%	39
	Parents support me when b) addressing an academic problem with their child.	6	22	8	1	2	
` '		15%	56%	21%	3%	5%	39
(c)	Parents support me when addressing a behavior problem with their child.	8	16	11	2	2	
		21%	41%	28%	5%	5%	39
	Parent input about student	6	21	6	1	4	
(d)	learning needs is respected and valued at this school.	16%	55%	16%	3%	11%	38
	Parent input is used to improve instruction at this school.	3	18	6	4	6	
(e)		8%	49%	16%	11%	16%	37



How strongly do you agree or disagree with each of the following statements?

Below are statements related to safety and behavior. As you respond, please think about your experiences this school year.

this	s school year.					_	
		Strongly Agree	Agree	Disagree	Strongly Disagree	Don't Know	Total Responses
		5	18	9	4	2	
(a)	This school is safe.	13%	47%	24%	11%	5%	38
	Discipline is enforced fairly for	5	6	11	15	1	
(b)	all students at school.	13%	16%	29%	39%	3%	38
		6	18	9	5	0	
(c)	Bullying is not tolerated.	16%	47%	24%	13%	0%	38
	Alcohol and/or drug use is not	2	5	12	19	0	
(d)	Alcohol and/or drug use is not a problem at this school.	5%	13%	32%	50%	0%	38
	This school is free of	5	10	12	5	5	
(e)	weapons.	14%	27%	32%	14%	14%	37
	Vaping is not a problem at	0	3	9	26	0	
(f)	this school.	0%	8%	24%	68%	0%	38
	Students respect teachers at	2	10	13	13	0	
(g)	this school.	5%	26%	34%	34%	0%	38
	Staff mambara traat atudanta	7	27	2	2	1	
(h)	Staff members treat students with respect.	18%	69%	5%	5%	3%	39
	I have the support I need to	5	12	10	10	1	
(i)	maintain order and discipline at this school.	13%	32%	26%	26%	3%	38
	All school staff members are	11	24	3	1	0	
(j)	aware of the safety and security procedures.	28%	62%	8%	3%	0%	39
	All students are aware of the	10	19	4	3	2	
(k)	safety and security procedures.	26%	50%	11%	8%	5%	38
	Staff members are	7	21	6	3	2	
(I)	responsive when students report bullying.	18%	54%	15%	8%	5%	39



How strongly do you agree or disagree with each of the following statements? Below are statements about how your school operates. As you respond, please think about your experiences this school year. **Strongly** Strongly Total **Agree** Disagree **Don't Know** Disagree **Agree** Responses 11 2 3 18 (a) My instructional materials are in good condition. 38 29% 47% 11% 5% 8% 3 3 I have the materials I need — 10 19 3 (b) such as textbooks, computers 38 26% 8% 8% 8% and visual aids — to 50% effectively teach my classes. 16 18 1 3 1 (c) My school is kept clean. 39 41% 46% 3% 8% 3% This school is well-9 25 4 1 0 maintained, with working air (d) conditioning and heat, 39 23% 10% 3% 0% 64% adequate lighting, and wellkept grounds. My instructional materials are in good condition. -29% (N=38)I have the materials I need - such as textbooks. computers and visual aids - to effectively teach my 26% 8% (N=38)My school is kept clean. -41% (N=39)This school is well-maintained, with working air conditioning and heat, adequate lighting, and -23% (N=39)well-kept grounds. 0% 20% 40% 60% 80% 100% Agree Strongly Agree Disagree Strongly Disagree Don't Know

How strongly do you agree or disagree with each of the following statements? Below are statements related to faculty relations and support. As you respond, please think about your experiences this school year. **Strongly** Strongly Total Agree Disagree **Don't Know** Disagree Responses **Agree** 16 17 3 0 2 Collaboration is encouraged (a) among teachers and staff at 38 42% 45% 8% 0% 5% this school. 3 I feel respected and 13 14 6 1 (b) supported by the principal 37 and other administrators at 35% 16% 8% 3% 38% this school. 17 17 3 1 0 I feel respected and (c) supported by other teachers 38 45% 0% 45% 8% 3% at this school. 10 17 2 2 (d) I enjoy working at this school. 38 45% 5% 5% 18% Collaboration is encouraged among teachers and staff 42% (N=38)at this school. I feel respected and supported by the principal and 35% (N=37)other administrators at this school. I feel respected and supported by other teachers at 45% (N=38)this school. I enjoy working at this school. 26% 45% 18% (N=38)0%

20%

Disagree

40%

Strongly Disagree

60%

80%

Don't Know

100%

Strongly Agree

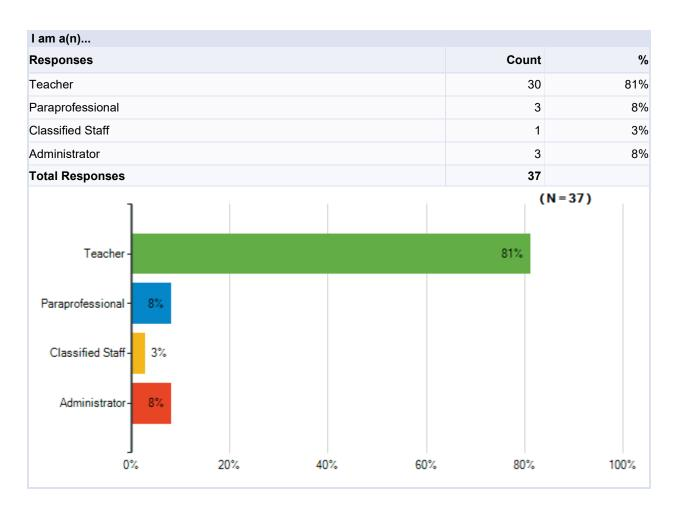
Agree

How strongly do you agree or disagree with each of the following statements? Below are additional statements about staff support. As you respond, please think about your experiences this school year. **Strongly** Strongly **Total Agree** Disagree **Don't Know Agree** Disagree Responses 2 There is someone I can go to 14 19 3 1 (a) in my department/school to help me with a school 39 36% 8% 5% 3% 49% problem. 3 2 3 12 19 There is someone I can go to (b) in my school/district to help 39 31% 5% 49% 8% 8% me with a personal problem. 16 4 5 0 My principal/direct supervisor (c) interacts with me on a regular 31% 36 44% 11% 14% 0% basis. 10 17 4 1 (d) My principal/direct supervisor is available when needed. 37 27% 46% 14% 11% 3% 22 2 0 11 (e) I ask for help when I need it. 39 28% 56% 10% 5% 0% There is someone I can go to in my department/school 36% 49% (N=39) to help me with a school problem. There is someone I can go to in my school/district to 31% 49% (N=39)help me with a personal problem. My principal/direct supervisor interacts with me on a 31% (N=36)regular basis. My principal/direct supervisor is available when 27% 46% (N=37)needed. I ask for help when I need it. -28% 56% (N=39)0% 20% 40% 60% 80% 100% Strongly Disagree Strongly Agree Agree Disagree Don't Know

How strongly do you agree or disagree with each of the following statements? Below are additional statements about the professional development you have received throughout your time with Lamar CISD. **Strongly** Strongly Total **Agree** Disagree **Don't Know** Disagree **Agree** Responses 10 20 7 2 0 LCISD offers quality (a) professional development 39 26% 51% 18% 5% 0% opportunities. I have been provided with professional development 22 5 1 0 11 (b) opportunities and/or training to meet the current 39 13% 3% 0% 28% 56% requirements and expectations of my job. 10 24 3 1 1 I feel prepared to meet the 39 needs of my students. 26% 62% 8% 3% 3% 8 23 3 4 1 I am provided resources to (d) meet the needs of my 39 21% 59% 8% 10% 3% students. LCISD offers quality professional development 26% 51% 18% (N=39)opportunities. I have been provided with professional development opportunities and/or training to meet the current -28% 56% 13% (N=39)requirements and expectations of my job. I feel prepared to meet the needs of my students. -26% 62% (N=39) I am provided resources to meet the needs of my 21% 59% (N=39)students. 0% 20% 40% 60% 80% 100% Strongly Agree Disagree Strongly Disagree Don't Know Agree

Overall Perceptions of Equity Thinking about Lamar CISD, how strongly do you agree or disagree with each of the following statements? Strongly Strongly **Total** Agree Disagree **Don't Know** Agree Disagree Responses 7 9 16 6 1 All students have equitable (a) access and opportunity to 39 23% 41% 18% 15% 3% succeed. 7 3 12 6 11 The district distributes (b) resources equitably to all 39 8% 31% 15% 28% 18% schools in the district. The district equitably 7 20 6 6 0 represents students and (c) families of diverse 39 18% 51% 15% 15% 0% backgrounds. 5 13 10 7 3 (d) The district treats students equitably. 38 13% 34% 26% 18% 8% 7 5 18 6 3 Curriculum materials are 39 culturally diverse. 13% 46% 15% 8% 18% All students have equitable access and opportunity to 23% 41% 18% 15% (N=39)succeed. The district distributes resources equitably to all 31% 15% 28% 18% (N=39)schools in the district. The district equitably represents students and 18% 51% 15% (N=39)families of diverse backgrounds. The district treats students equitably. - 13% 34% 26% (N=38)Curriculum materials are culturally diverse. - 13% 46% (N=39)0% 20% 40% 60% 80% 100% Strongly Agree Agree Disagree Strongly Disagree

Culture and Climate Thinking about your school, how strongly do you agree or disagree with each of the following statements? Strongly Strongly Total Agree Disagree **Don't Know** Agree Disagree Responses School leaders and staff at 16 19 2 1 1 (a) my student's school are welcoming to families of all 39 41% 49% 3% 5% 3% cultures. 2 School leaders and staff at 17 18 1 1 my student's school are 39 welcoming to families of all 44% 46% 3% 5% 3% economic backgrounds. School leaders and staff at 17 18 0 2 2 my student's school are welcoming to families of all 39 44% 0% 5% 5% 46% races/ethnicities. School leaders and staff at 16 20 0 2 1 my student's school are welcoming to families of all 39 41% 51% 0% 5% 3% religions. School leaders and staff at 16 20 0 2 1 my student's school are (e) welcoming to families who 39 41% 51% 0% 5% 3% speak languages other than English. School leaders and staff at my student's school are 41% 49% (N=39)welcoming to families of all cultures. School leaders and staff at my student's school are 44% 46% (N=39)welcoming to families of all economic backgrounds. School leaders and staff at my student's school are 44% 46% (N=39)welcoming to families of all races/ethnicities. School leaders and staff at my student's school are 41% 51% (N=39)welcoming to families of all religions. School leaders and staff at my student's school are welcoming to families who speak languages other than -41% 51% (N=39)English. 0% 20% 40% 60% 80% 100% Strongly Agree Agree Disagree Strongly Disagree Don't Know

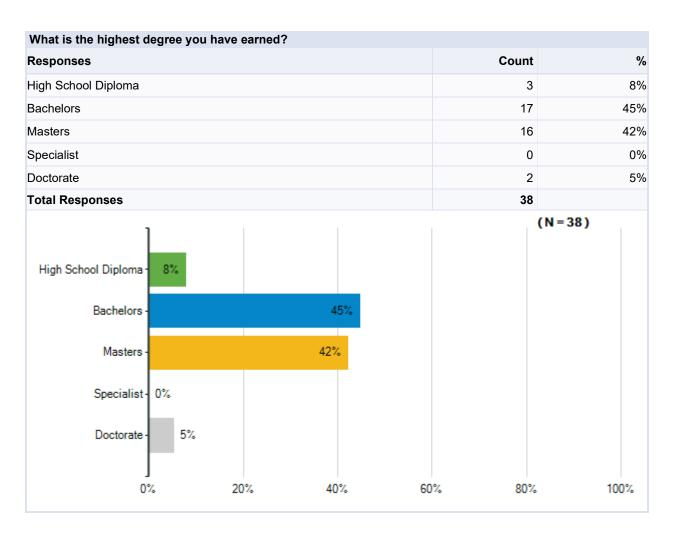


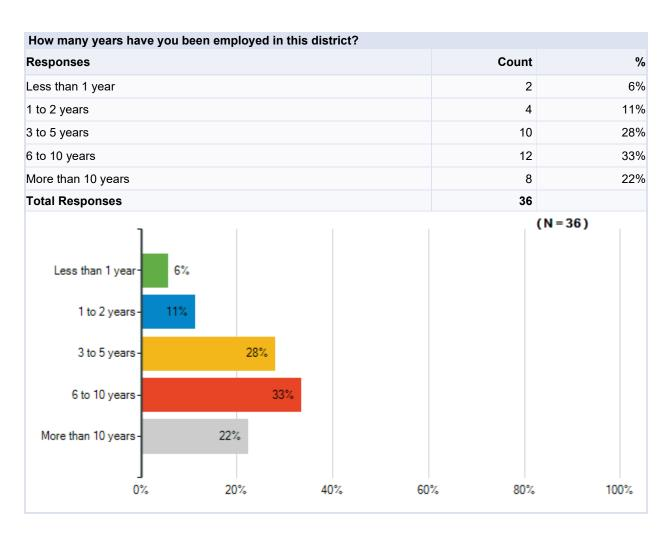
What grade level(s	a, uo you tea	10111				
Responses					Count	9,
Pre-Kindergarten					0	0%
Kindergarten					0	0%
Grade 1					0	0%
Grade 2					0	0%
Grade 3					0	0%
Grade 4					0	0%
Grade 5					0	0%
Grade 6					1	4%
Grade 7					22	79%
Grade 8					21	75%
Grade 9					0	0%
Grade 10					0	0%
Grade 11			0	0%		
Grade 12					0	0%
Total Unique Resp	onses				28	
Total Responses					44	
Pre-Kindergarten - Kindergarten - Grade 1 - Grade 2 - Grade 3 - Grade 4 - Grade 5 - Grade 6 - Grade 7 - Grade 8 - Grade 9 - Grade 10 - Grade 11 -	0% 0% 0% 0% 0% 0% 4% 0% 0%				79% 75%	8)
Grade 12 - 0°		20%	40%	60%	80%	100%

Note: Multiple answers per participant possible. Percentages added may exceed 100 since a participant may select more than one answer for this question.

Responses				Count	%
Language Arts				6	21%
Mathematics				4	14%
Science				4	14%
Social Studies				3	11%
Foreign Languages				0	0%
Art, Music, Other Performing Arts				4	14%
Special Education				2	7%
English Language Learners				1	4%
Physical Education				2	7%
Career/Vocational				2	7%
Not Applicable				2	7%
Other (Please specify)				1	4%
Total Unique Responses				28	
Total Responses				31	
Language Arts - 147 Science - 147 Social Studies - 11% Foreign Languages - 0% Art, Music, Other Performing Arts - 147 Special Education - 7% English Language Learners - 4% Physical Education - 7% Career/Vocational - 7% Not Applicable - 7% Other (Please specify) - 4%	6			(N = 28	3)
0%	20%	40%	60%	80%	100%

Note: Multiple answers per participant possible. Percentages added may exceed 100 since a participant may select more than one answer for this question.





Which of the following best descr	ibes your ra	ace/ethni	city?			
Responses					Count	%
Asian					0	0%
Native Hawaiian or Pacific Islander					0	0%
Black or African American					5	16%
Multi-Racial					1	3%
Hispanic or Latino					8	25%
White					18	56%
American Indian and Alaska Native					0	0%
Total Responses					32 (N=3	
Asian - Native Hawaiian or Pacific Islander - Black or African American- Multi-Racial - Hispanic or Latino- White - American Indian and Alaska Native -	0% 16% 3%	25%		56%		
01	 %	20%	40%	60%	80%	100%